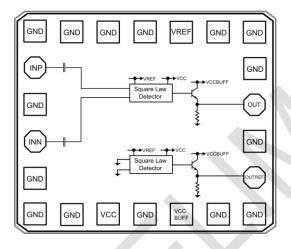


Typical applications

- Measurement,
- High Data Rate Receivers,
- AGC,
- APC,
- V Band Applications.

Functional diagram



TS-FPD-60

SiGe:C HBT FAST POWER DETECTOR, 57 – 67 GHz

Features

Frequency Range: 57 - 67 GHz Fast Rise/Fall Time: < 250 ps Input Internally Matched to 100 Ω Single DC Supply: 2.7 V Supply current: 4.3 mA + Output Buffer Small Size: 0.6 x 0.7 mm²

General description

The TS-PD-60 is a fast square law detector with output rise/fall time less than 250 ps. Data rates up to 2 GB/s can be achieved. Reference value for zero input power is provided at OUTREF pin. Output buffer current can be adjusted for matching or low power.

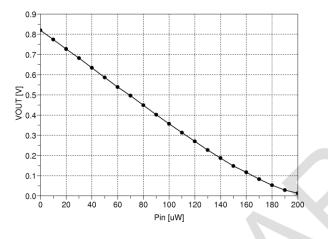
Parameter	Min	Тур.	Max	Units
Input Frequency Range	57 – 67			GHz
Rise/Fall Time			250	ps
Input Return Loss	-22		-9	dB
Input Power Range	0		100	μW
Best Fit Error	-1		1	%
Supply current		4.3		mA



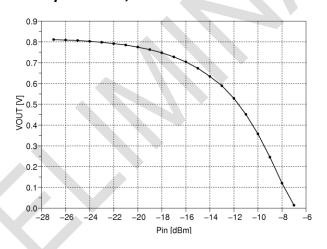
DETECTOR, 57 - 67 GHz

Output Voltage (OUT)

vs. Input Power, Fin= 61.5 GHz

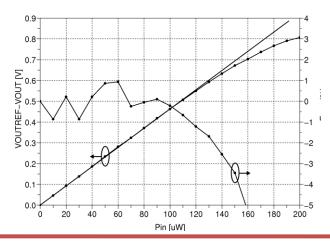


Output Voltage (OUT) vs. Input Power, Fin= 61.5 GHz



Output Voltage (OUTREF – OUT) & Error

vs. Input Power, Fin= 61.5 GHz

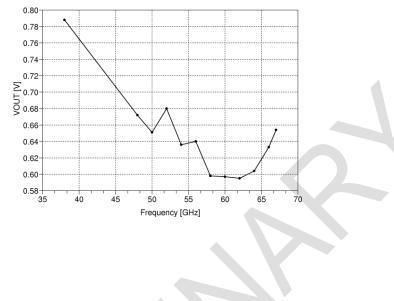




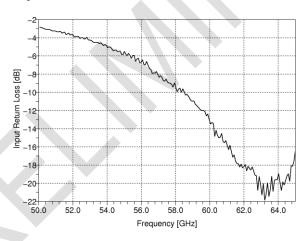
DETECTOR, 57 – 67 GHz

Output Voltage vs. Frequency

Pin= -13 dBm



Input Return Loss



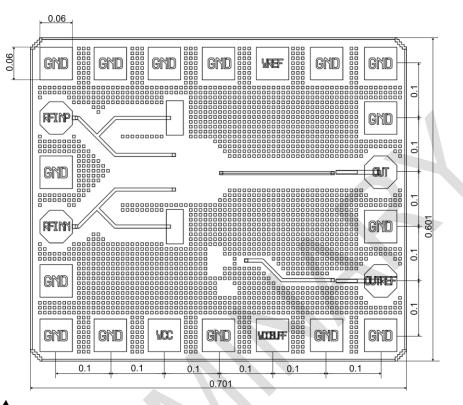
Absolute Maximum Ratings

Parameter	Min	Тур.	Max	Units
Supply voltage			3	V
Input Power			10	dBm
Operating Temperature	TBD		TBD	°C
Storage Temperature	-50		150	°C



DETECTOR, 57 – 67 GHz

Outline Drawing and Chip Identification Information





ELECTROSTATIC SENSITIVE DEVICE HANDLE IN ESD SAFE ENVIRONMENT

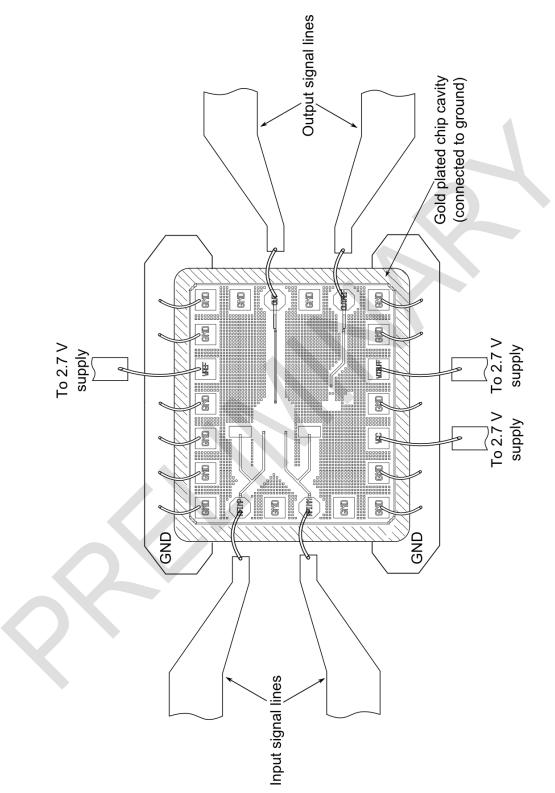
Pad Descriptions

Pad	Function	Description	Interface	
VCC	Power	2.7 V DC supply	Power	
VCCBUFF	Power	2.7 V DC output buffer supply	Power	
VREF	Power	Reference voltage (Typ. 2.7 V)	Power	
GND	Power	Ground	Power	
RFINP	Input	Differential signal input +	AC coupled	
RFINN	Input	Differential signal input -	AC coupled	
OUT	Output	Output voltage proportional to Pin	DC coupled	
OUTREF	Output	Output voltage for Pin=0 W	DC coupled	



DETECTOR, 57 – 67 GHz

Assembly Diagram



All bonds should be as short as possible.



DETECTOR, 57 – 67 GHz

Revision information

Version	Change List
1.0	Preliminary data



TS-FPD-60

SiGe:C HBT FAST POWER

DETECTOR, 57 - 67 GHz

Notes:

DISCLAIMER

The information provided by TES Electronic Solutions has been verified and is believed to be accurate. TES Electronic Solutions and all its right holders reserve the right to make changes to the information contained herein without notice. They reserve also the right to make changes to the product without notification. No liability shall be incurred as a result of the use or application of the information provided in this product brief and/or the use of the corresponding product in any case.