

LNA, 57 – 67 GHz

Typical applications

Low Noise Amplifier 54 - 67 GHz for use in:

- Short Range High Capacity Links,
- Mobile Terminals,
- · Battery Operated Devices.

Features

Gain: 24.5 dB

Differential Inputs/Outputs

Bandwidth (1 dB): 57 - 67 GHz

Noise Figure: 5.5 dB

Internally Matched to 100 Ohm

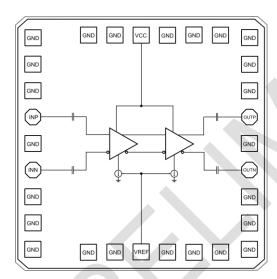
Supply voltage: +2.7 V

Die Size: 0.954 x 0.954 mm²

General description

The TS-LNA-60 is a Low Noise Amplifier intended for use in 60 GHz applications. Power consumption of only 60 mW is suitable for use in battery operated devices. External component count is significantly reduced by internal 100 Ohm matching, AC coupling and by eliminating the need for negative bias voltages.

Functional diagram



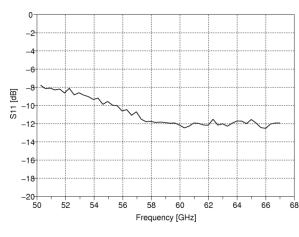
Electrical specifications, T_A =25 °C, 50 Ohm system, Measured with 1:2 Balun, V_{cc} =2.7V

Parameter	Min	Тур.	Max	Units
Frequency range (1 dB Bandwidth)	57 – 67			GHz
Input Return Loss		-12		dB
Output Return Loss		-8		dB
Gain		24.5		dB
Noise Figure	5.3	5.9		dB
Output Power for 1 dB Compression		-1		dBm
Supply current		22		mA

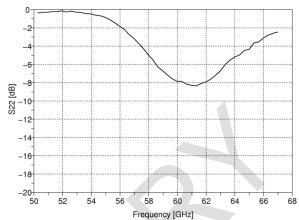


LNA, 57 – 67 GHz

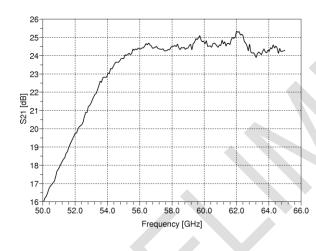
Input Return Loss



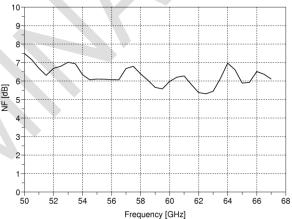
Output Return Loss



Gain



Noise Figure



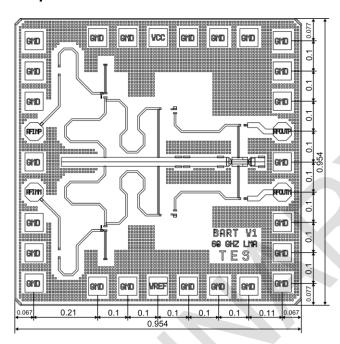
Absolute Maximum Ratings

Parameter	Min	Тур.	Max	Units
Supply voltage			3	V
Input Power			0	dBm
Operating Temperature	TBD		TBD	°C
Storage Temperature	-50		150	°C



LNA, 57 – 67 GHz

Outline Drawing and Chip Identification Information





ELECTROSTATIC SENSITIVE DEVICE HANDLE IN ESD SAFE ENVIRONMENT

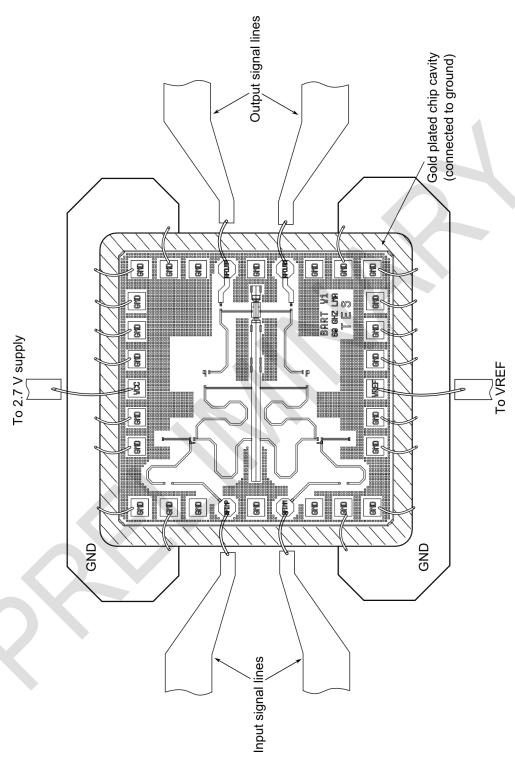
Pad Descriptions

Pad	Function	Description	Interface
VCC	Power	2.7 V DC supply	Power
VREF	Power	Adjust to get I(VCC)=22 mA	Dower
		Typical value: 2.5 V	Power
GND	Power	Ground	Power
INP	Input	Differential signal input +	AC coupled
INN	Input	Differential signal input -	AC coupled
OUTP	Output	Differential signal output +	AC coupled
OUTN	Output	Differential signal output -	AC coupled



LNA, 57 – 67 GHz

Assembly Diagram



All bonds should be as short as possible.



LNA, 57 – 67 GHz

Revision information

Version	Change List
1.0	Preliminary data



LNA, 57 – 67 GHz

Notes:

DISCLAIMER

The information provided by TES Electronic Solutions has been verified and is believed to be accurate. TES Electronic Solutions and all its right holders reserve the right to make changes to the information contained herein without notice. They reserve also the right to make changes to the product without notification. No liability shall be incurred as a result of the use or application of the information provided in this product brief and/or the use of the corresponding product in any case.